

Type 200 Precision Air Relay

With positive and negative bias adjustment

The Type 200 Precision Air Relay is a pilot-operated, multistage 1:1 relay with a positive and negative bias adjustment capability. It accurately reproduces a signal pressure plus or minus the bias setting with consistent repeatability. Output control and stability are maintained through a high-gain-servo balanced control mechanism activated by a highly sensitive stainless steel measuring capsule.

Features

- Highly Accurate Controls output pressure to within 0.1%
- Positive and Negative Bias Capability

When adjusted for positive bias, output is directly proportional to the input signal plus the bias setting. Output pressure can never go below the value of the bias setting regardless of signal pressure. When set for negative bias, the output pressure will remain at minimum until the signal pressure is some value greater than the negative bias

Internal Bias Adjustment

The standard Type 200 is provided with an internal bias adjustment screw, which prevents casual tampering with the bias setting

- External Bias Adjustment The Type 200EB is available with an optional external bias adjustment screw, for easy access to the bias setting
- High Relief Capacity

The Type 200HR provides an increased exhaust capacity. Its highflow relief valve ensures quick "blow down" for release of downstream pressure

• Stable Output Highly stable under variable operating conditions

Models

- Type 200 The standard relay is offered with 1/4" or 3/8" NPT porting and internal bias adjustment
- Type 200EB External bias adjustment screw provides quick and easy access of bias setting
- **Type 200HR** High relief capacity allows for quick "blow down" capability for rapid exhaust of output pressure
- Type 200EHR Extra High Relief allows quick "blow down" for up to 15 scfm (450 Nl/min) exhaust capacity
- Type 200EB/HR Combines external bias adjustment with high relief capacity

Applications

- Operation of multiple devices from one controlled source over a range of pressures
- Control of pressures in remote locations
- Volume boosting
- Gas mixing

Materials

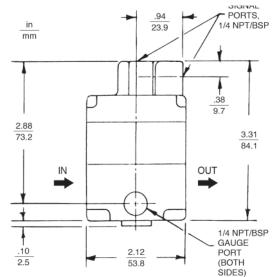
Body	Diecast Zinc Alloy, Baked Enamel Paint	
Capsule and Adjusting Screw	Stainless Steel Trim, Brass, Plated Steel	
	Dune N. Flasterser, Debrester Febrie	
Diaphragms	Buna-N Elastomer, Polyester Fabric	

ControlAir

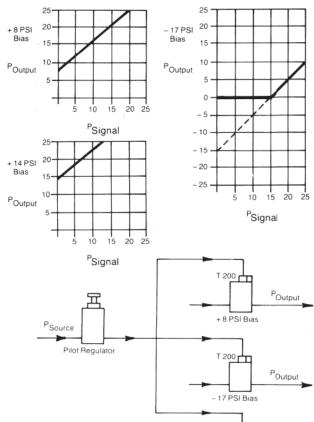


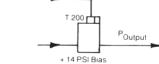
Type 200 Precision Air Relay

Dimensions



Biasing Characteristics





Control

Specifications

•	
Flow Capacity	14 scfm (396 Nl/min) (100 psig (7 bar) supply; 20 psig (1.4 bar) signal)
Exhaust Capacity Type 200 Type 200HR Type 200EHR	5 psig (0.34 bar) above signal pressure, no bias 3 scfm (85 Nl/min) 11 scfm (311 Nl/min) 15 scfm (425 Nl/min)
Sensitivity	1/8" (3.2 mm) water
Effect of Supply Pressure Variation on Output	Less than .005 psig (0.0003 bar) for 25 psig (1.7 bar) change
Bias Range	-30 psig(-2 bar) to +100 psig (6.7 bar) Max. output 120 psig (8 bar)
Supply Pressure	150 psig (10 bar) Maximum
Signal Pressure	120 psig (8 bar) Maximum
Weight	1.4 lb (635 g)
Mounting	In-line (Pipe)
Bleed Rate	Less than 0.08 scfm (2.3 Nl/min)
Operating Temperature	-20° to 160° F (-29° to 71° C)
Port Sizes	1/4", 3/8" NPT/BSP

Important Note A minimum output pressure of 2 psi (0.14 bar) is needed to provide bleed air to the pilot pressure chamber. Therefore the relay does not regulate below 2 psi (0.14 bar). A start up spring maintains a minimum 2 psi (0.14 bar) output pressure even without any signal pressure.

Ordering

Туре	Model Number	Port Size (NPT)	Output Range (psi) (bar)	
200	200-BC	1/4"	2-120	0.14-8
200	200-CC	3/8"	2-120	0.14-8
200HR	210-BC	1/4"	2-120	0.14-8
200HR	210-CC	3/8"	2-120	0.14-8
200EHR	211-BC	1/4"	2-120	0.14-8
200EHR	211-CC	3/8"	2-120	0.14-8
200EB	220-BC	1/4"	2-120	0.14-8
200EB	220-CC	3/8"	2-120	0.14-8
200EB/HR	230-BC	1/4"	2-120	0.14-8
200EB/HR	230-CC	3/8"	2-120	0.14-8

Options/Accessories Add proper letter at end of model number.

E Tapped Exhaust-10-32 tapped exhaust vent and barbed bleed screw

U BSP Porting - 1/4", 3/8" BSP Porting Oxvgen Compatible - Consult factory for ordering information

	Oxygen Compatible - Consult lac		
Gauges	Range psi (bar)	Part Number	
	0-15 (0-1)	446-725-003	
	0-30 (0-2)	446-725-004	
	0-60 (0-4)	446-725-001	
	0-160 (0-11)	446-725-002	

Warranty ControlAir, Inc. products are warranted to be free from defects in materials and workmanship for a period of eighteen months from the date of sale, provided said products are used according to ControlAir, Inc. recommended usages. ControlAir, Inc.'s liability is limited to the repair, purchase price refund, or replacement in kind, at ControlAir, Inc.'s sole option, of any products proved defective. ControlAir, Inc. reserves the right to discontinue manufacture of any products or change products materials, designs or specifications without notice. Note: ControlAir does not assume responsibility for the selection, use, or maintenance of any product. Responsibility for the proper selection, use, and maintenance of any ControlAir product remains solely with the purchaser and end user. Drawing downloads available at www.controlair.com

8 Columbia Drive / Amherst, NH 03031 USA / www.controlair.com / sales@controlair.com / 603-886-9400 / FAX 603-889-1844 An ISO-9001:2015 Certified Company